



the sensor people





Part no.: 68008907 MLC502T90-750 Safety light curtain transmitter















Figure can vary

Contents

- Technical data
- Suitable receivers
- Dimensioned drawings
- Electrical connection
- Circuit diagrams
- Operation and display
- · Part number code
- Accessories
- Notes



Technical data

| Basic data | |
|------------------------------------|---|
| Series | MLC 500 |
| Device type | Transmitter |
| Contains | 2x BT-NC sliding block |
| Application | Danger zone guarding Access guarding |
| | |
| Functions | |
| Functions | Transmission channel changeover Test signal input |
| Characteristic parameters | |
| Туре | 4, IEC/EN 61496 |
| SIL | 3, IEC 61508 |
| SILCL | 3, IEC/EN 62061 |
| Mission time T _M | 20 years, EN ISO 13849-1 |
| Dynamasin a field data | |
| Protective field data Resolution | 90 mm |
| | |
| Protective field height | 750 mm |
| Operating range | 0 20 m |
| Optical data | |
| Synchronization | Optical between transmitter and receiver |
| Light source | LED, Infrared |
| LED light wavelength | 940 nm |
| Transmitted-signal shape | Pulsed |
| LED group | Exempt group in acc. with EN 62471:2008 |
| Electrical data | |
| Protective circuit | Overvoltage protection Short circuit protected |
| Performance data | |
| Supply voltage U _B | 24 V, DC, -20 20 % |
| Current consumption, max. | 50 mA |
| Fuse | 2 A semi time-lag |
| Inputs | |
| Number of digital switching inputs | 1 Piece(s) |
| Switching inputs | |
| Туре | Digital switching input |
| Switching voltage high, min. | 18 V |
| Switching voltage low, max. | 2.5 V |
| Switching voltage, typ. | 22.5 V |
| Voltage type | DC |
| | |
| Connection Number of connections | 1 Piece(s) |
| | |



| Connection 1 | |
|--|--|
| Type of connection | Connector |
| Function | Machine interface |
| Thread size | M12 |
| Material | Metal |
| No. of pins | 5 -pin |
| Cable properties | |
| Permissible conductor cross section, typ. | 0.25 mm² |
| Length of connection cable, max. | 100 m |
| Permissible cable resistance to load, max. | 200 Ω |
| echanical data | |
| mension (W x H x L) | 29 mm x 816 mm x 35.4 mm |
| ousing material | Metal, Aluminum |
| ens cover material | Plastic / PMMA |
| aterial of end caps | Diecast zinc |
| et weight | 900 g |
| ousing color | Yellow, RAL 1021 |
| pe of fastening | Mounting bracket Groove mounting Mounting on Device Column Swivel mount |
| peration and display | |
| peration and display upe of display | LED |
| umber of LEDs | 2 Piece(s) |
| uniber of ELDS | 2 F 1606(8) |
| nvironmental data | |
| mbient temperature, operation | -30 55 °C |
| mbient temperature, storage | -30 70 °C |
| elative humidity (non-condensing) | 0 95 % |
| ertifications | |
| egree of protection | IP 65 |
| rotection class | III |
| ertifications | c CSA US c TÜV NRTL US TÜV Süd |
| bration resistance | 50 m/s² |
| nock resistance | 100 m/s ² |
| S patents | US 6,418,546 B |
| | |
| lassification | |
| lassification Cl@ss 8.0 | 27272704 |

EC002549

ETIM 5.0



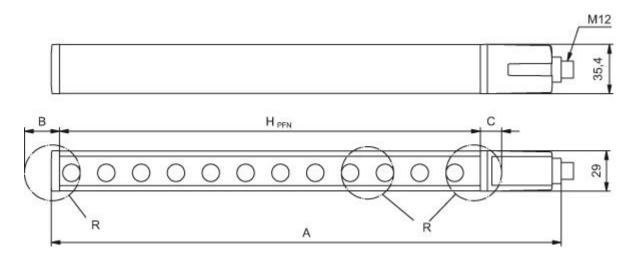
Suitable receivers

| Part no. | Designation | Article | Description |
|----------|---------------|----------|---|
| 68001907 | MLC510R90-750 | receiver | Resolution: 90 mm Protective field height: 750 mm Response time: 4 ms Connection: Connector, M12, Metal, 5 -pin Function package: Basic |

Dimensioned drawings

All dimensions in millimeters

Calculation of the effective protective field height Hpfe = Hpfn + B + C



HPFE Effective protective field height = 840 mm **HPFN** Nominal protective field height = 750 mm

A B C Total height = 816 mm

50 mm

40 mm

Effective protective field height HPFE goes beyond the dimensions of the optics area to the outer R

borders of the circles labeled with R.

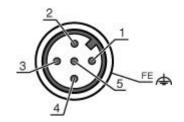
Electrical connection

| Connection 1 | |
|--------------------|-------------------|
| Type of connection | Connector |
| Function | Machine interface |
| Thread size | M12 |
| Туре | Male |
| Material | Metal |
| No. of pins | 5 -pin |
| Encoding | A-coded |
| Connector housing | FE/SHIELD |

Leuze electronic GmbH + Co. KG, In der Braike 1, 73277 Owen Phone: +49 7021 573-0, Fax +49 7021 573-199

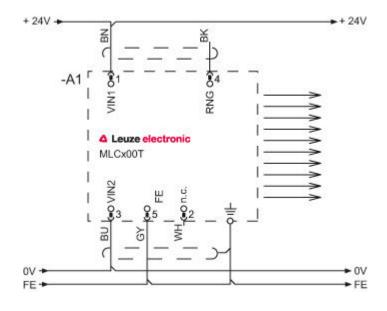


| Pin | Pin assignment | Conductor color |
|-----|----------------|-----------------|
| 1 | VIN1 | Brown |
| 2 | n.c. | White |
| 3 | VIN2 | Blue |
| 4 | Test in | Black |
| 5 | FE/SHIELD | Gray |



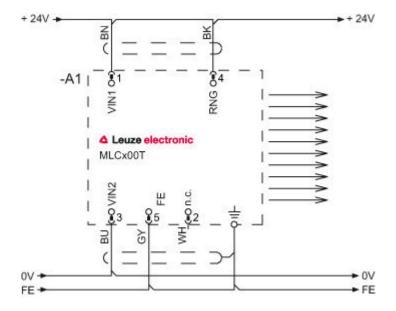
Circuit diagrams

Transmission channel C1, OSSDs deactivated on the receiver



- 1 VIN1 = +24 V
- 3 VIN2 = 0 V
- 4 RNG = 0 V or open

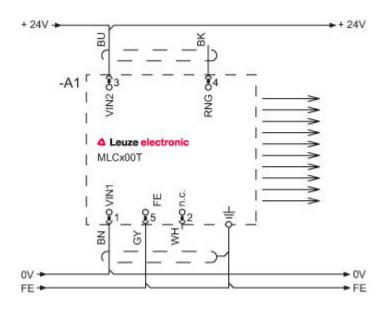
Transmission channel C1, OSSDs activated on the receiver





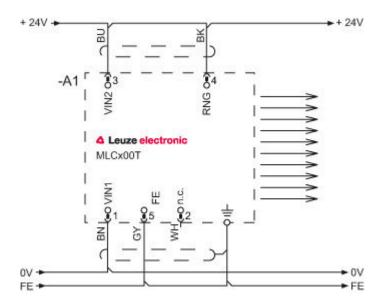
- VIN1 = +24 V
- 3 VIN2 = 0 V
- 4 RNG = +24 V

Transmission channel C2, OSSDs deactivated on the receiver



- VIN1 = 0 V
- 3 VIN2 = +24 V
- RNG = 0 V or open

Transmission channel C2, OSSDs activated on the receiver



- VIN1 = 0 V
- 3 VIN2 = +24 V
- RNG = +24 V



Operation and display

LEDs

| LED | Display | Meaning |
|-----|---|-------------------------|
| 1 | Off | Device switched off |
| | Red, continuous light | Device error |
| | Green, continuous light | Normal operation |
| 2 | Green, flashing, 10 s long after switching on | Test input activated |
| | Off | Transmission channel C1 |
| | Green, continuous light | Transmission channel C2 |

Part number code

Part designation: MLCxyy-za-hhhhei-ooo

| MLC | Safety light curtain |
|------|---|
| х | Series: 3: MLC 300 5: MLC 500 |
| уу | Function classes: 00: Transmitter 01: transmitter (AIDA) 02: Transmitter with test input 10: Basic receiver - automatic restart 11: basic receiver - automatic restart (AIDA) 20: Standard receiver - EDM/RES selectable 30: Extended receiver - blanking/muting |
| z | Device type: T: transmitter R: receiver |
| а | Resolution: 14: 14 mm 20: 20 mm 30: 30 mm 40: 40 mm 90: 90 mm |
| hhhh | Protective field height: 150 3000: from 150 mm to 3000 mm |
| е | Host/Guest (optional): H: Host MG: Middle Guest G: Guest |
| i | Interface (optional): /A: AS-i |
| 000 | Option: //: high Vibration-proof EX2: explosion protection (zones 2 + 22) SPG: Smart Process Gating |

| | Note |
|---|---|
| 1 | A list with all available device types can be found on the Leuze electronic website at www.leuze.com. |



Accessories

Connection technology - Connection cables

| Part no. | Designation | Article | Description |
|----------|------------------------|------------------|--|
| 429088 | CB- M12-15000-5GF | Connection cable | Connection 1: Connector, M12, Axial, Female, A-coded, 5 -pin Connection 2: Open end Shielded: No Cable length: 15,000 mm Sheathing material: PUR |
| 429089 | CB- M12-25000-5GF | Connection cable | Connection 1: Connector, M12, Axial, Female, A-coded, 5 -pin Connection 2: Open end Shielded: No Cable length: 25,000 mm Sheathing material: PUR |
| 678058 | CB- M12-25000E-5GF | Connection cable | Connection 1: Connector, M12, Axial, Female, A-coded, 5 -pin Connection 2: Open end Shielded: Yes Cable length: 25,000 mm Sheathing material: PUR |
| 429281 | CB- M12-50000-5GF | Connection cable | Connection 1: Connector, M12, Axial, Female, A-coded, 5 -pin Connection 2: Open end Shielded: No Cable length: 50,000 mm Sheathing material: PUR |
| 50133860 | KD S-M12-5A- P1-050 | Connection cable | Connection 1: Connector, M12, Axial, Female, A-coded, 5 -pin Connection 2: Open end Shielded: Yes Cable length: 5,000 mm Sheathing material: PUR |
| 50133861 | KD S-M12-5A- P1-100 | Connection cable | Connection 1: Connector, M12, Axial, Female, A-coded, 5 -pin Connection 2: Open end Shielded: Yes Cable length: 10,000 mm Sheathing material: PUR |
| 50137014 | KD S-M12-5A- P1-150 | Connection cable | Connection 1: Connector, M12, Axial, Female, A-coded, 5 -pin Connection 2: Open end Shielded: Yes Cable length: 10,000 mm Sheathing material: PVC |
| 50137013 | KD S-M12-5A- P1-500 | Connection cable | Connection 1: Connector, M12, Axial, Female, A-coded, 5 -pin Connection 2: Open end Shielded: Yes Cable length: 10,000 mm Sheathing material: PVC |
| 50133841 | KD U-M12-5A- P1-050 | Connection cable | Connection 1: Connector, M12, Axial, Female, A-coded, 5 -pin Connection 2: Open end Shielded: No Cable length: 5,000 mm Sheathing material: PUR |



| Part no. | Designation | Article | Description |
|----------|------------------------|------------------|--|
| 50132534 | KD U-M12-5A- P1-100 | Connection cable | Connection 1: Connector, M12, Axial, Female, A-coded, 5 -pin Connection 2: Open end Shielded: No Cable length: 10,000 mm Sheathing material: PUR |

Connection technology - Connectors

| | Part no. | Designation | Article | Description |
|---------|----------|-------------|-----------|--|
| · Marie | 429175 | CB-M12-5GF | Connector | Connection: Connector, M12, Axial, Female, A-coded, 5 -pin |

Mounting technology - Mounting brackets

| | Part no. | Designation | Article | Description |
|---------------|----------|-------------|----------------------|--|
| | 429056 | BT-2L | Mounting bracket set | Design of mounting device: Angle, L-shape Fastening, at system: Through-hole mounting Mounting bracket, at device: Screw type Material: Metal |
| Carlos Carlos | 429057 | BT-2Z | Mounting bracket set | Design of mounting device: Angle, Z-shape Fastening, at system: Through-hole mounting Mounting bracket, at device: Screw type Material: Metal |

Mounting technology - Swivel mounts

| | Part no. | Designation | Article | Description |
|--------|----------|-------------|----------------------|--|
| P. Co. | 429393 | BT-2HF | Mounting bracket set | Contains: 2x BT-HF swivel mount, 1 cylinder for mounting on the light curtain Fastening, at system: Through-hole mounting Mounting bracket, at device: Clampable Type of mounting device: Turning, 360° Material: Metal, Plastic |
| P. C. | 429394 | BT-2HF-S | Mounting bracket set | Contains: 2x BT-HF swivel mount, 1 cylinder for mounting on the light curtain Fastening, at system: Through-hole mounting Mounting bracket, at device: Clampable Type of mounting device: Turning, 360° Material: Metal, Plastic Shock absorber: Yes |

Mounting technology - Other

| Part no. | Designation | Article | Description |
|----------|-------------|-------------------|---|
| 425740 | BT-10NC60 | Sliding block set | Contains: 10x BT-NC sliding block Bore hole 1: Ø 4.7 mm Bore hole 2: M6 Design of mounting device: Sliding block Fastening, at system: Mounting thread Mounting bracket, at device: Groove mounting Material: Metal |

Leuze electronic GmbH + Co. KG, In der Braike 1, 73277 Owen Phone: +49 7021 573-0, Fax +49 7021 573-199



| | Part no. | Designation | Article | Description |
|--|----------|-------------|----------------------|---|
| - | 425741 | BT-10NC64 | Sliding block set | Contains: 10x BT-NC-M4-M6 sliding block Bore hole 1: M4 Bore hole 2: M6 Design of mounting device: Sliding block Fastening, at system: Mounting thread Mounting bracket, at device: Groove mounting Material: Metal |
| **** | 425742 | BT-10NC65 | Sliding block set | Contains: 10x BT-NC-M5-M6 sliding block Bore hole 1: M5 Bore hole 2: M6 Design of mounting device: Sliding block Fastening, at system: Mounting thread Mounting bracket, at device: Groove mounting Material: Metal |
| E E | 424417 | BT-2P40 | Mounting bracket set | Contains: 2x BT-P40 clamp bracket Design of mounting device: Mounting clamp Fastening, at system: Groove mounting Mounting bracket, at device: Groove mounting Type of mounting device: Clampable Material: Metal |
| Ti de | 424422 | BT-2SB10 | Mounting bracket set | Contains: 2x BT-SB10 Design of mounting device: Mounting clamp Fastening, at system: Through-hole mounting Mounting bracket, at device: Clampable, On the lateral C- groove Type of mounting device: Swiveling Swivel range: -8 8 ° Material: Metal |
| THE STATE OF THE S | 424423 | BT-2SB10-S | Mounting bracket set | Contains: 2x BT-SB10-S Design of mounting device: Mounting clamp Fastening, at system: Through-hole mounting Mounting bracket, at device: Clampable, On the lateral C- groove Swivel range: -8 8 ° Material: Metal Shock absorber: Yes |

Alignment aids

| | Part no. | Designation | Article | Description |
|---|----------|-------------|---------------|---|
| | 427300 | AC-ALM | Alignment aid | Housing material: Plastic |
| 1 | 520101 | AC-ALM-M | Alignment aid | Housing material: Plastic |
| | 560020 | LA-78U | Alignment aid | Light source: laser, Red Housing material: Metal |
| | 520004 | LA-78UDC | Alignment aid | Light source: laser, Red Housing material: Metal |



Protective screens

| Part no. | Designation | Article | Description |
|----------|-------------|----------------------|---|
| 429038 | MLC-2PSF | Mounting bracket set | Type of fastening: Clampable Mounting device material: Metal |
| 347075 | MLC-PS750 | Protective screen | Protective field height: 750 mm Material: PMMA, clear |

Deflecting mirror

| Part no. | Designation | Article | Description |
|----------|-------------|---------|---|
| 529607 | UM60-750 | | Dimensions: 25 mm x 820 mm x 68 mm Protected field height up to: 750 mm Mirror length: 810 mm |

Device columns

| | Part no. | Designation | Article | Description |
|-----|----------|-------------|---------------|---|
| ** | 549856 | UDC-1000-S2 | Device column | Dimensions: 160 mm x 1,060 mm x 149 mm Column height without foot: 1,000 mm Functions: Mounting and protection of light curtains and multiple light beam devices, Adjustable, 3 directions |
| 5 | 549852 | UDC-1300-S2 | Device column | Dimensions: 160 mm x 1,360 mm x 149 mm Column height without foot: 1,300 mm Functions: Mounting and protection of light curtains and multiple light beam devices, Adjustable, 3 directions |
| 2 | 549853 | UDC-1600-S2 | Device column | Dimensions: 160 mm x 1,660 mm x 149 mm Column height without foot: 1,600 mm Functions: Mounting and protection of light curtains and multiple light beam devices, Adjustable, 3 directions |
| 151 | 549854 | UDC-1900-S2 | Device column | Dimensions: 160 mm x 1,960 mm x 149 mm Column height without foot: 1,900 mm Functions: Mounting and protection of light curtains and multiple light beam devices, Adjustable, 3 directions |



| | Part no. | Designation | Article | Description |
|--|----------|-------------|---------------|---|
| in the state of th | 549867 | UDC-2100-S2 | Device column | Dimensions: 160 mm x 2,160 mm x 149 mm Column height without foot: 2,100 mm Functions: Adjustable, 3 directions, Mounting and protection of light curtains and multiple light beam devices |
| | 549857 | UDC-2500-S2 | Device column | Dimensions: 160 mm x 2,560 mm x 149 mm Column height without foot: 2,500 mm Functions: Adjustable, 3 directions, Mounting and protection of light curtains and multiple light beam devices |
| | 549865 | UDC-3100-S2 | Device column | Dimensions: 160 mm x 3,160 mm x 149 mm Column height without foot: 3,100 mm Functions: Mounting and protection of light curtains and multiple light beam devices, Adjustable, 3 directions |

Notes

Observe intended use!

- The product may only be put into operation by competent persons.
- Only use the product in accordance with its intended use.