



the sensor people





Part no.: 50129371 IS 230MM/2NC-15N Inductive switch





Figure can vary

Contents

- Technical data
- Dimensioned drawings
- · Electrical connection
- Diagrams
- Operation and display
- · Part number code
- Notes
- Accessories



Technical data

Basic data			
Series	230		
Typ. operating range limit S _n	15 mm		
Operating range S _a	0 12.1 mm		
Characteristic parameters			
MTTF	930 years		
Electrical data			
Protective circuit	Short circuit protected Inductive protection Polarity reversal protection		
Performance data			
Supply voltage U _B	10 30 V, DC		
Residual ripple	0 20 %, From U _B		
Open-circuit current	0 10 mA		
Temperature drift, max. (in % of S_r)	10 %, Over the entire operating temperature range		
Repeatability, max. (in % of S _r)	5 %, For U_B = 20 30 V DC, ambient temperature T_a = 23 °C ± 5 °C		
Switching hysteresis	20 %		
Outputs			
Number of digital switching outputs	1 Piece(s)		
Switching outputs			
Voltage type	DC		
Switching current, max.	200 mA		
Switching voltage	Low: ≤2V		
Residual current, max.	0.1 mA		
Voltage drop	2 V		
Switching output 1			
Switching element	Transistor, NPN		
Switching principle	NC (normally closed)		
Timing			
Switching frequency	700 Hz		
Readiness delay	60 ms		
Connection			
Number of connections	1 Piece(s)		
Connection 1			
Type of connection	Cable		
Function	Voltage supply Signal OUT		
Cable length	2,000 mm		
Sheathing material	PVC		
Cable color	Gray		
Number of conductors	3 -wire		
Wire cross section	0.34 mm²		



Mechanical data				
Design	Cylindrical			
Thread size	M30 x 1.5 mm			
Dimension (Ø x L)	30 mm x 52 mm			
Type of installation	Non-embedded			
Housing material	Metal, Nickel-plated brass			
Sensing face material	Plastic, Polybutylene (PBT)			
Net weight	180 g			
Housing color	Silver Red, RAL 3000			
Type of fastening	Via optional mounting device Mounting thread			
Standard measuring plate	45 x 45 mm², Fe360			
Operation and display				
Type of display	LED			
Number of LEDs	1 Piece(s)			
Environmental data				
Ambient temperature, operation	-25 70 °C			
Ambient temperature, storage	-25 70 °C			
Certifications				
Degree of protection	IP 67			
Protection class	II			
Certifications	c UL US			
Test procedure for EMC in accordance with standard	IEC 61000-4-2 IEC 61000-4-4 IEC 61000-4-3			
Standards applied	IEC 60947-5-2			
Correction factors				
Aluminum	0.5			
Stainless steel	0.85			
Copper	0.4			
Brass	0.5			
Fe360 steel	1			
Classification				
Customs tariff number	85365019			
eCl@ss 8.0	27270101			
eCl@ss 9.0	27270101			
ECIWSS 9.0	2/2/0101			

EC002714

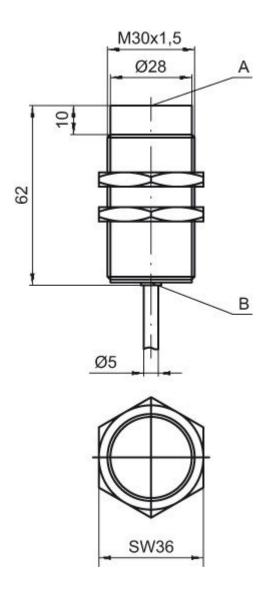
EC002714

Dimensioned drawings

All dimensions in millimeters

ETIM 5.0

ETIM 6.0



A Active surface B Yellow LED

Electrical connection

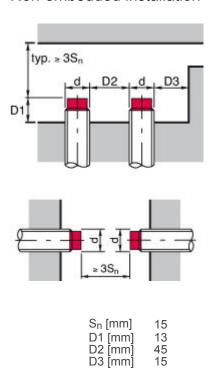
Connection 1		
Type of connection	Cable	
Function	Voltage supply Signal OUT	
Cable length	2,000 mm	
Sheathing material	PVC	
Cable color	Gray	
Number of conductors	3 -wire	
Wire cross section	0.34 mm²	

Conductor color	Conductor assignment	
Brown	V+	
Blue	GND	
Black	OUT 1	

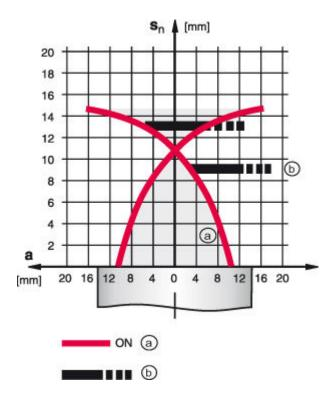


Diagrams

Non-embedded installation



Types with $S_n = 15.0 \text{ mm}$



- a Inductive switch
- b Standard measuring plate



Operation and display

LEDs

LED	Display	Meaning
1	Yellow, continuous light	Switching output/switching state

Part number code

Part designation: ISX YYY ZZ/AAA.BB-CCC-DDD-DDD

101/					
ISX	Operating principle / construction: IS: inductive switch, standard design ISS: inductive switch, short construction				
YYY	Series: 203: series with Ø 3 mm 204: series with Ø 4 mm 205: series with M5 x 0.5 external thread 206: series with Ø 6.5 mm 208: series with M8 x 1 external thread 212: series with M12 x 1 external thread 218: series with M18 x 1 external thread 219: series with M30 x 1.5 external thread 230: series with M30 x 1.5 external thread 240: series in cubic design 244: series in cubic design 255: series with 5 x 5 mm² cross section 288: series with 8 x 8 mm² cross section				
ZZ	Housing / thread: MM: metal housing (active surface: plastic) / metric thread FM: full-metal housing (active surface: stainless steel AISI 316L) / metric thread MP: metal housing (active surface: plastic) / smooth (without thread)				
AAA	Output current / supply: 4NO: PNP transistor, NO contact 4NC: PNP transistor, NC contact 2NO: NPN transistor, NC contact 2NO: NPN transistor, NC contact 1NO: relay, NO contact / AC/DC 1NC: relay, NC contact / AC/DC 44: 2 PNP transistor switching outputs, antivalent (NO + NC)				
BB	Special equipment: n/a: no special equipment 5F: food version 5: housing material V2A (1.4305, AISI 303)				
CCC	Measurement range / type of installation: 1E0: typ. range limit 1.0 mm / embedded installation 1E5: typ. range limit 1.5 mm / embedded installation 2E0: typ. range limit 2.0 mm / embedded installation 3E0: typ. range limit 3.0 mm / embedded installation 4E0: typ. range limit 4.0 mm / embedded installation 5E0: typ. range limit 5.0 mm / embedded installation 6E0: typ. range limit 5.0 mm / embedded installation 8E0: typ. range limit 8.0 mm / embedded installation 10E: typ. range limit 10.0 mm / embedded installation 12E: typ. range limit 12.0 mm / embedded installation 20E: typ. range limit 20.0 mm / embedded installation 20E: typ. range limit 20.0 mm / embedded installation 22E: typ. range limit 2.5 mm / non-embedded installation 2N5: typ. range limit 4.0 mm / non-embedded installation 8N0: typ. range limit 8.0 mm / non-embedded installation 10N: typ. range limit 10.0 mm / non-embedded installation 2N1: typ. range limit 10.0 mm / non-embedded installation 2N1: typ. range limit 10.0 mm / non-embedded installation 2N2: typ. range limit 10.0 mm / non-embedded installation 2N3: typ. range limit 10.0 mm / non-embedded installation 2N4: typ. range limit 10.0 mm / non-embedded installation 2N5: typ. range limit 10.0 mm / non-embedded installation 2N6: typ. range limit 10.0 mm / non-embedded installation 2N7: typ. range limit 10.0 mm / non-embedded installation 2N8: typ. range limit 10.0 mm / non-embedded installation 2N9: typ. range limit 10.0 mm / non-embedded installation 2N9: typ. range limit 10.0 mm / non-embedded installation 2N9: typ. range limit 20.0 mm / non-embedded installation 2N9: typ. range limit 10.0 mm / non-embedded installation				
DDD	Electrical connection: n/a: cable, PVC, standard length 2000 mm S12: M12 connector, 4-pin, axial 200-S12: cable, PVC, length 200 mm with M12 connector, 4-pin, axial 200-S8.3: cable, PVC, length 200 mm with M8 connector, 3-pin, axial S8.3: M8 connector, 3-pin, axial 005-S8.3: cable, PVC, length 500 mm with M8 connector, 3-pin, axial				



Note

A list with all available device types can be found on the Leuze electronic website at www.leuze.com.

Notes

Observe intended use!

- · This product is not a safety sensor and is not intended as personnel protection.
- The product may only be put into operation by competent persons.
- · Only use the product in accordance with its intended use.

For UL applications:

· For UL applications, use is only permitted in Class 2 circuits in accordance with the NEC (National Electric Code).

Accessories

Mounting technology - Mounting brackets

Part no.	Designation	Article	Description
50113510	BT D30M.5	Mounting bracket	Diameter, inner: 30.2 mm Design of mounting device: Angle, L-shape Fastening, at system: Through-hole mounting Mounting bracket, at device: Screw type Type of mounting device: Rigid Material: Stainless steel

Mounting technology - Other

	Part no.	Designation	Article	Description
	50132730	AC D30M-CS	Clamp	Contains: 2x M36 mounting nut Diameter, inner: 30 mm Design of mounting device: Mounting clamp Fastening, at system: Screw type, Through-hole mounting Mounting bracket, at device: insertable, Clampable with limit stop Type of mounting device: Clampable, With limit stop Material: Metal
TO TO	50111503	MC 030K	Clamp	Diameter, inner: 30 mm Design of mounting device: Mounting clamp Fastening, at system: Through-hole mounting Mounting bracket, at device: Clampable Type of mounting device: Rigid Material: Plastic
V	50111504	MC 030K-LS	Clamp	Diameter, inner: 30 mm Design of mounting device: Mounting clamp Fastening, at system: Through-hole mounting Mounting bracket, at device: Clampable with limit stop Type of mounting device: Rigid Material: Plastic