CRT 20B Colour sensors





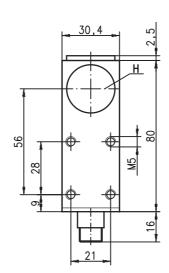
12.5mm 60mm

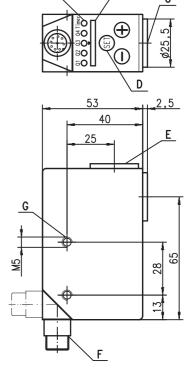




- Scanner for colour detection
- Very short response time ≥ 85 µs for detection of fast or small objects and marks
- Direct indication of colour quality by means of bargraph display
- Simultaneous selection of up to 4 colours
- Teach-in via buttons or control line
- Temperature compensation for reproducible colour detection

Dimensioned drawing





- Function indicator (yellow)
- **B** Bargraph display (green), Power On = left LED
- C Dimensioned drawing of the objective
- D Teach-in button, '+' and '-' buttons
- E Dummy screw fitting, interchangeable with H
- F 90° turning connector
- G Mounting thread M5 5.5mm deep
- H Objective (light beam gate)

Electrical connection







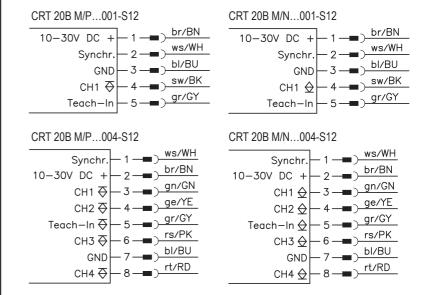




Accessories:

(available separately)

- Cable with M12 connector, 5-pin
- Cable with M12 connector, 8-pin
- Reflectors



CRT 20B

Specifications

Optical data

Scanning range (see remarks) Light spot dimensions (in scanning range) Operating range with reflector 1)

Light spot orientation Light source²⁾ Wavelength

Timing

Switching frequency 3) Response time 3) Delay before start-up Storage time

Electrical data

Operating voltage U_B ⁴⁾ Residual ripple⁵⁾ Switching output

Function characteristics Signal voltage high/low

Output current Open-circuit current

Indicators

Q LED(s) - yellow Timer LED - yellow Bargraph display LEDs - green

Mechanical data

Housing Optics cover Weight Connection type

Environmental data

Ambient temp. (operation/storage) Protection class Light source VDE safety class 6) Protective circuit 7) Standards applied Certifications

Options

Teach-in input PNP: Teach-in / Run NPN: Teach-in / Run Teach duration

Synchronous input PNP: Stop/Start measurement NPN: Stop/Start measurement

Synchronisation delay Pulse stretching 9)

With reflector TKS 100x100

Average life expectancy 100,000h at an ambient temperature of 25°C

With light-dark ratio 1:1

For UL applications: for use in class 2 circuits according to NEC only

5) Must lie within U_B ± tolerance 6) Rating voltage 50 VDC

2=polarity reversal protection, 3=short-circuit protection for all outputs

These proximity switches shall be used with UL Listed Cable assemblies rated 30V, 0.5A min, in the field installation, or equivalent (categories: CYJV/CYJV7 or PVVA/PVVA7)

Relative to object

Order quide

See section Preferred types

Objective 1 **Objective 2** 12.5mm ± 3mm 60mm ± 9mm

4.0mmx2.0mm 13.0mmx13.0mm 100 ... 250mm 250 ... 1000mm vertical

CRT 20B...-004

0.5kHz, 1kHz, 3.5kHz 1ms, 500μs, 145μs

LEDs (red, green, blue) 640nm, 525nm, 470nm CRT 20B...-001

1kHz, 3kHz, 6kHz 500μs, 160μs, 85μs ≤ 500 ms

25ms, non-volatile storage

10 ... 30 VDC (incl. residual ripple) \leq 15% of U_B 1x PNP / 1x NPN 4x 4x PNP / 4x NPN (for one colour assignment) (for four colour assignments)

light/dark switching for all outputs PNP: $\geq (U_B-2V)/0V$ NPN: $U_B/\leq 2V$ max. 120mA per output

< 80mA

adjustable:

adjustable:

Q: object 1 detected Q1-Q4: object 1-4 detected timer activated left LED = Power On

remaining LEDs = colour value display

diecast zinc glass approx. 400g

M12 connector, 5-pin M12 connector, 8-pin

-10°C ... +55°C/-25°C ... +75°C IP 67

free group (in accordance with EN 62471) II, all-insulated

2.3 IÉC 60947-5-2

UL 508, C22.2 No.14-13 4) 8)

> 10 V ... \leq U_B / 0 V or not connected \leq 2 V / U_B or not connected

> 2ms

 $> 10V \dots \le U_B / 0V$ or not connected

 \leq 2V / U_B or not connected

 $> 0.2 \,\mathrm{ms}$

20ms, can be switched on


Remarks

Intended use:

The CRT 20B colour sensors are optoelectronic sensors and are used for optical, contactless detection of coloured objects with incident light (scanner operation) and transmitted light (reflector operation). A reflector is necessary for operation in transmitted light.

Operate in accordance with intended use!

- ♥ This product is not a safety sensor and is not intended as personnel protection.
- The product may only be put into operation by competent persons. So Only use the product in accordance with the intended use.
- With shiny objects, the sensor is to be mounted at an angle of approx. 10 ... 30° to the object surface.



CRT 20B... - 02

CRT 20B Colour sensors

Function principle of the colour sensor

Many sensors are capable of differentiating between light and dark or matt and shiny. As soon as colour is to serve as a distinguishing criterion, however, normal sensors are quickly pushed to their limits.

As a result, colour sensors are of increasing importance in industrial automation.


The applications range from sorting coloured objects to the detection or inspection of coloured surfaces. Materials such as powders, granulates, fluids as well as metals, glasses, papers, plastics and textiles can be reliably detected in this way.


Simple operation makes it possible to teach-in the reference colour and to adjust the tolerance range.

During operation, the colour sensor compares the taught-in colour with the measured colour. If the values lie within the set tolerance range, the sensor passes on the match to the controller via a switching output.

Controls and indicators

CRT 20B...001






Function indicator LEDs Q/timer (yellow)

Bargraph display (green), Power On = left LED on

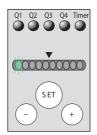
Teach-in button (SET), "+" and "-" buttons

Operation

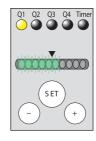
During operation, the bargraph display indicates the colour quality, i.e. the degree of matching with the taught colour (with the CRT 20B...004 according to the selected colour channel, see Special settings). If above or below the arrow, the switching output changes its state.



Full match
Colour detected
Switching output active



No match
Colour not detected
Switching output not active



Tolerance edge
Colour detected
Switching output active

The colour tolerance can be readjusted during operation:

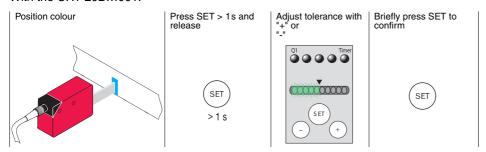
- To do this, press the "+" button and release after > 1s.
- Then use "+" or "-" to adjust the tolerance
- Confirm with "SET"

This function can be switched on and off in the special settings (see "Tolerance adjustable during operation"). With the CRT 20B...004, the tolerance refers to the selected channel (see "Quality indicator during operation" under Special settings).

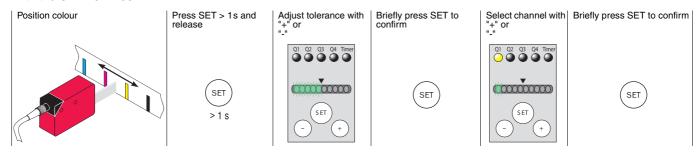
CRT 20B

Teach-in of the switching threshold

With the CRT 20B...001:



With the CRT 20B...004:



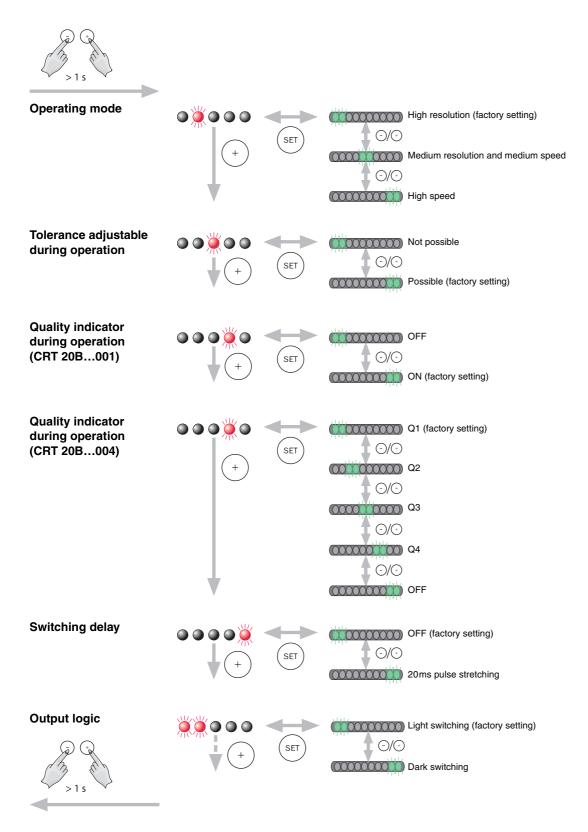
The teach event must be repeated for each colour that is to be taught. Each colour must be assigned its own channel (Q1-Q4). Alternatively, the teach-in can also be performed via the teach line. The tolerance setting is not performed in this case. With the CRT 20B...004, only channel Q1 is set via the line teach.

CRT 20B... - 02 2014/05

CRT 20B Colour sensors

Special settings

- Simultaneously press the "+" and "-" buttons > 1s to enter and exit. Active special settings are indicated by flashing of one or more of the Q-LEDs.
- Use "+" or "-" to navigate / make settings
- Use "SET" to select / confirm
- Simultaneously press the "+" and "-" buttons > 5s to reset to factory settings.



CRT 20B

Preferred types

Selection table Equipment	Order code →	CRT 20B M/N-12-001-S12 Part No. 501 09594	CRT 20B M/N-60-001-S12 Part No. 501 09595	CRT 20B M/P-12-001-S12 Part No. 501 09596	CRT 20B M/P-60-001-S12 Part No. 501 09597	CRT 20B M/N-12-004-S12 Part No. 501 09598	CRT 20B M/N-60-004-S12 Part No. 501 09599	CRT 20B M/P-12-004-S12 Part No. 501 09600	CRT 20B M/P-60-004-S12 Part No. 501 09601
Scanning range	12,5mm	•		•		•		•	
	60 mm		•		•		•		•
Light spot size	4mm x 2mm	•		•		•		•	
	13mm x 13mm		•		•		•		•
Light spot orientation	vertical	•	•	•	•	•	•	•	•
	horizontal								
Optical outlet	front								
	head	•	•	•	•	•	•	•	•
Switching output	1x PNP			•	•				
	1x NPN	•	•						
	4x PNP							•	•
	4x NPN					•	•		
M12 connector	5-pin	•	•	•	•				
	8-pin					•	•	•	•
Adjustment	Teach-in via control buttons	•	•	•	•	•	•	•	•
	Teach-in via line	•	•	•	•	•	•	•	•
Options	synchronisation via line	•	•	•	•	•	•	•	•
	20ms pulse stretching	•	•	•	•	•	•	•	•
	light/dark switching for all outputs	•	•	•	•	•	•	•	•

Additional types on request

CRT 20B... - 02 2014/05