ODSL 30

Optical laser distance sensors







0.2 ... 30 m



- Reflection-independent distance information
- High accuracy through referencing
- 3 teachable switching outputs
- LC display and key pad for configuration
- Measurement value is indicated in mm on LC display
- M12 connector
- Mounting device included

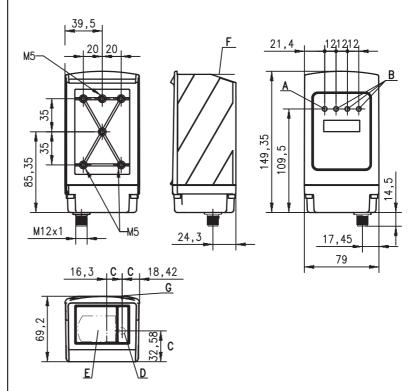


Accessories:

(available separately)

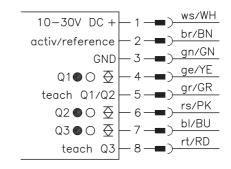
- Ready-made cable K-D M12A-8P-2m-PUR
- Co-operative Target CTS 100x100 (reflectivity 50 ... 90%)

Dimensioned drawing



- 1 green indicator diode / ready
- В 3 yellow indicator diodes / switching outputs Q1, Q2, Q3
- Optical axes С
- D Transmitter
- Е Receiver
- Reference edge for the measurement (distance zero point) F
- Sight for coarse alignment

Electrical connection



ODSL 30

Specifications

Optical data

Measurement range 1) Resolution 2) Light source Wavelength Light spot Laser warning notice

Error limits 3)

Absolute measurement accuracy 1)

Repeatability 4) Temperature drift

Timing

Measurement time 5) Delay before start-up

Electrical data

Operating voltage UB Residual ripple Power consumption Switching outputs

Signal voltage high/low

Indicators

Green LED continuous light Yellow LED continuous light

Mechanical data

Housing Optics cover Weight Connection type

Environmental data

Ambient temp. (operation/storage) Protective circuit ⁶⁾ VDE safety class 7) Protection class Laser class Standards applied

0.2 ... 30 m 0.1 mm/1 mm (factory setting) laser 650nm (visible red light) divergent, Ø 6mm at 10m

see remarks

± 5mm (6% diffuse reflection) ± 2mm (90% diffuse reflection) after referencing ± 2mm (6 ... 90% diffuse reflection) typ. 0.5 mm/K (without referencing)

30 ... 100 ms (factory setting: 100 ms) < 1s

10 ... 30 VDC (incl. residual ripple) \leq 15% of $U_B \leq$ 4W PNP transistor, HIGH active (default), NPN transistor or push-pull through configuration \geq (U_B-2 V)/ \leq 2V

object inside teach-in measurement distance

object outside teach-in measurement distance metal glass 650g

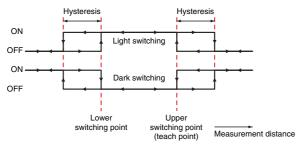
readv no voltage

M12 connector, 8-pin

-10°C ... +45°C / -40°C ... +70°C 2, 3 II, all-insulated IP 67 2 (acc. to EN 60825-1) IEC 60947-5-2

- 1) Luminosity coefficient 6% ... 90%, temperature range 0°C ... +45°C
- Display resolution 0.1 mm configurable
- In the temperature range of $0\,^{\circ}\Breve{C}$... +45 $^{\circ}\Breve{C}$, measurement object $\geq 50x50\,mm^2$; at temperatures < 0°C different error limits apply
- Same object, identical environmental conditions
- Configurable, depends on the reflectivity of the object and on the max. detection range
- 2=polarity reversal protection, 3=short-circuit protection for all outputs
- Rating voltage 250 VAC

Output PNP active high



Order guide

Designation With M12 connector ODSL 30/24-30M-S12 500 40720

Remarks

• Measurement time:

configurable, depends on the reflectivity of the object and on the measurement mode.

Teaching procedure: (factory setting):

Position measurement object at the desired measurement distance. Apply +U_B to the teach input. Take teach input back to GND, switching output has now been taught.

First edge on line teach Q1/Q2 teaches output Q1, second edge teaches Q2. First edge on line teach Q3 teaches output Q3. During the teaching of Q1, the yellow LED Q1 will flash.

During the teaching of Q2, the yellow LED Q2 will flash.

During the teaching of Q3, the yellow LED Q3 will flash.

Activation/referencing input:

Referencing is carried out by applying the voltage (for a duration of about 300 ms).

If this process is activated before the measurement, the highest possible accuracy is achieved.

The enclosed laser warning signs must be attached to the sensor or in its immediate vicinity such that they are well visible.

Approved purpose:

The ODSL 30 distance sensors are optical electronic sensors for the optical, contactless measurement of distance to objects.

| 1 | | |
|---|--------------------------|------|
| ı | LASER LIGHT | |
| ı | DO NOT STARE INTO BEA | М |
| П | Maximum Output: 4m | W |
| П | Pulse duration: 26 | /ns |
| П | Wavelength: 655 | ōnm |
| П | CLASS 2 LASER PRODUCT | |
| П | IEC 60825-1:1993+A2:20 | |
| П | Complies with 21 CFR 104 | J.10 |
| (| | |

ODSL 30/24-30M-S12 - 06 8080

Part No.