

Hour meters / timers, electromechanical

Micro timers

Many different installation options (DC)

HK 07 / AHK 07







The micro timers of the HK 07 and AHK 07 families offer a particularly large number of variants and can be used in many different applications thanks to their wide voltage range from 4.5 to 35 V DC.

Available as panel, base and PCB mount versions, they can be used in many different fields of application. Thanks to their encapsulated housing, these non-resettable counters are extremely tamper-proof.

Characteristics

- 7-digit micro hour meter.
- · High shock and impact resistance.
- Low power consumption; suitable for battery operation.
- Small dimensions magnified large figures.
- · Panel-mount counter with integrated spring clip.
- · PCB-mount counter.
- · Machine-solderable and wash-proof.
- · Protection IP65.

Benefits

- Wide voltage range 4.5 ... 35 V DC.
- · Count retention in case of power failure.
- · Long service life.

Applications

General time measurement, maintenance intervals for measuring instruments (respiration units, oxygen, dialysis), small appliances, UV lamps, display panels in vehicles.

Typy	e series						
Fig.	Mounting options	Display	Protection	El. connection	Housing	Height of fig.	Туре
гіу. 1)	Panel mount with latch	front side	IP65, front side	flying leads	plastic	4 mm [0.16"]	ηγρε HK 07.20
2)	PCB mount, lying	on the top	IP65, front side/on rear	solder pins	plastic	4 mm [0.16"]	HK 07.20
4)	PCB mount, upright	front side	IP65, front side/on rear	solder pins	plastic	4 mm [0.16"]	HK 07.92
5)	Base mount, upright	front side	IP40	flying leads	plastic	4 mm [0.16"]	AHK 07.00
Mou	nting options and positio	on of the displa	ау				
,	nel mount play front side		PCB mount, lying display on the top		3)	PCB mount, upright display front side	
	se mount, upright play front side		Optional: PCB mount, had display front s				
Ξ)				

Accessories	Dimensions in mm [inch]	Order no.
Gasket 32 x 15 [1.26 x 0.59]	for cut-out 27 x 13 [1.06 x 0.51], suitable for HK 07.20	N511058



Hour meters / timers, electromechanical

Micro timers Many different installation options (DC) HK 07 / AHK 07

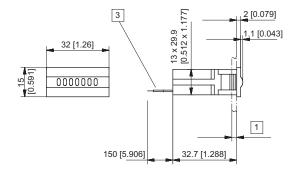
Technical data		
Electrical connection	panel mount PCB mount	flying leads, AWG 22 (red +, black -) approx. 150 mm [5.91"], 6 mm [0.24"] stripped wire ends, tinned solder pins 0.4 x 1.2 mm [0.016 x 0.047"], tinned
Power consumption		· · · · · · · · · · · · · · · · · · ·
(every 36 s with a pulse	length of 32 ms)	
(,	at $U_B = 5 \text{ V DC}$	typ. 82 mW
	at $U_B = 12 \text{ V DC}$	71
	at U _B = 24 V DC	typ. 135 mW
		max. 170 mW
Rated voltage		4.5 35 V DC
Residual ripple		< 1 %
Current consumption		< 1.5 mA (average)
On time		100 %
Pulse duration		32 ms; every 36 s = 0.01 h On-times < 36 s will not be counted
Number of digits		7: 99999.99 h
Accuracy		22.5 ppm at 25°C [77°F]

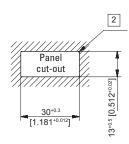
Height of figures	1.2 x 4.0 mm [0.047 x 0.16"]
Color of figures	white and red on black
Reset	no reset
Operating temperature	-10°C +60°C [+14°F +140°F] (non-condensing)
Mounting position	horizontal, other on request
Solderable and washproof versions	HK 07.90, HK 07.91, HK 07.92
Soldering temperature	265°C [+509°F], 3 s
Protection	up to IP65 depending on kind of type
EMC standards	EN 55011 class B EN 61000-6-2, EN 61000-6-3
Housing	plastic PC (Polycarbonate)
Weight	15 18 g [0.53 0.63 oz]

OptionsHK 07.20 flat pin 0.8 × 2.8 mm [0.031 × 0.11"] (others on request)

Panel mount with latch / display front side Type HK 07.20





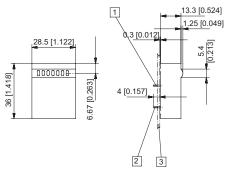


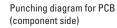
1 1.2 3 [0.0	047 x 0.12"1	2 R _{max} 0.5	3 Flying	leads (red+/	/ black-l
--------------	--------------	------------------------	----------	--------------	-----------

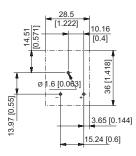
		Art. no.
Туре	Display	4.5 35 V DC
HK 07.20	7 digits	3.100.200.383 ¹⁾
HK 07.20.35 with flat pins	7 digits	3.107.200.383 ¹⁾

PCB mount, lying / display on the top Type HK 07.90









- $\fbox{1}$ Mounting pin without el. function 0.4 x 1.2 [0.016 x 0.047]
- 2 Electrical connection 0.4 x 1.2 [0.016 x 0.047] 3 PCB

Туре	Display	Art. no. 4.5 35 V DC
HK 07.90	7 digits	3.100.900.383

Dimensions in mm [inch]

1) Stock types



Hour meters / timers, electromechanical

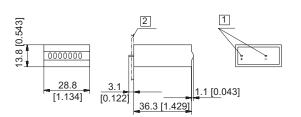
Micro timers

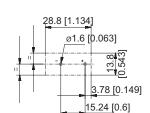
Many different installation options (DC)

HK 07 / AHK 07

PCB mount, upright / display front side Type HK 07.92







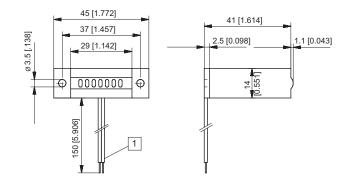
Punching diagram for PCB (component side)

1 Electrical connection 0.4 x 1.2 [0.016 x 0.047] 2 PCB

Туре	Display	Art. no. 4.5 35 V DC
HK 07.9	2 7 digits	3.100.920.383

Base mount, upright / display front side Type AHK 07.00





1 Flying leads (red+ / black-)

Туре	Display	Art. no. 4.5 35 V DC
AHK 07.00	7 digits	3.100.000.383 1)