

**Product Information D3** LIFE SCIENCES

# D3 Differential Pressure & Level Transmitter CLEANadapt



## Range of applications

- · Head pressure and level measurement in pressurized vessels with continuous process temperature up to 110°C (230°F)
- · Differential pressure measurement across filters
- · CIP/SIP at 135°C (275°F) for 1 hour when ambient is below 60°C (140°F)

#### **Application examples**

- · Hygienic pressure and level monitoring for life science applications
- Bio-reactor level and head space monitoring
- · Filtration processes

# Hygienic design/Process connection

- · Front flush, 3-A installation for silos by Anderson flush fitting, E&H universal, or tank spud connections
- · Conforming to 3-A Sanitary Standard 74-06 with Tri-Clamp® DIRECTadapt
- · Product contacting materials compliant to FDA
- · Sensor and product contact surfaces made of stainless steel
- · Available with over 20 integral hygienic connections, more available through CLEANadapt adapters

#### **Features**

- · Intuitive user interface makes set-up and configuration easy
- · Electronic Differential provides 2 analog outputs (differential pressure and top or bottom pressure)
- · State of the art temperature compensation minimizes error in dynamic temperature applications
- · Fully electronic differential allows field replacement of components and repairability.
- · Integrated tank tables allows volume and mass output when tank and product information are input
- Available in relative (vacuum and pressure)
- · Patented dual o-ring seals provide IP69K ingress protection
- · Dual loop output with Hart 7.0 communication and graphical LCD display

#### **Options/Accessories**

- · Optional digital remote kit making display easier to view
- Optional M12 molded cordset available
- · Wide range of ranges and fittings available

# Measuring principle of the pressure sensor

In the D3 system each sensor uses a piezoresistive transducer to measure the difference between the atmospheric and process pressures. Additionally, a temperature sensor measures the temperature of the transducer and fill fluid to provide an output compensation. The resistive temperature signal and the voltage signal from the transducer are inputs to a correction algorithm which provides a pressure output in digital form. The digital signal is transferred from each sensor to the head where the microprocessor determines the difference and converts the output to a 4-20mA signal for the difference and one for the head pressure or total system pressure depending on the user's selection.

#### **Authorizations**







Measuring range URL	Relative	-14.7500 PSI, -135 BAR, -40013850 inches w.c.
Overpressure strength	Factor	1.5 x nominal pressure of measuring element
Measurement accuracy	Differential error Top/Bottom sensor error Repeatability Long-term stability	+/- 0.15% (DIFF <sub>URV</sub> +TOP <sub>URV</sub> ) +/- 0.10% of calibrated range up to 5:1 turndown (+/-0.15% over if 5:1 turndown) 0.05% 0.2% URL every 2 years
Temperature effect	Process Ambient	< 0.016 % of calibrated measuring range / 5.5 °C (10 °F) < 0.016 % of calibrated measuring range / 5.5 °C (10 °F)
Temperature range	Process Ambient CIP/SIP Cleaning	-18110 °C (0230 °F), at ambient ≤ 71 °C (160 °F) -1871 °C (0160 °F) 135°C (275°F) for 1 hour when ambient is below 60 °C (140 °F)
Response time		< 0.2 seconds
Sample rate		< 0.05 seconds
Materials	Connection head Metal cover Plastic cover Threaded connector  Wetted parts Diaphragm Diaphragm seal/oil filling	Stainless steel, AISI 304 (1.4301), $R_a \le 0.8 \ \mu m$ (32 microinch) Stainless steel, AISI 304 (1.4301), $R_a \le 0.8 \ \mu m$ (32 microinch) Polycarbonate Stainless steel, AISI 304 (1.4301), $R_a \le 0.8 \ \mu m$ (32 microinch) Stainless steel, AISI 316L, $R_a \le 0.2 \ \mu m$ (8 microinch) Stainless steel, AISI 316L, $R_a \le 0.2 \ \mu m$ (8 microinch) Medical white oil / mineral oil / paraffin oil FDA approval number 21CFR172.878, 21CFR178.3620,
D		21CFR573.680 Neobee M20 (optional)
Process connection		1-1/2" Tri-Clamp <sup>®</sup> 2" Tri-Clamp <sup>®</sup> 2½" Tri-Clamp <sup>®</sup> 3" Tri-Clamp <sup>®</sup> AIC CPM Flush Mount Anderson Flush Mount - Short and Long Rosemount/Foxboro Sanitary Spud - Short and Long Endress & Hauser Universal Adaptor - Short and Long G1" CLEANadapt DRD
Electric connection	Cable gland Plug-in connection	M16x1.5 M12 plug, 5-pin, 1.4305
Certifications/Compliances		AMSE BPE 2019 Compliant CE Compliant CRN#0F19809.5 (consult factory for applicable regions and configurations) CAN/CSA-22.2 No. 61010-1 IP 67 (with cable gland) / NEMA 4X IP 69 K (with plug-in M12 connection)
Auxiliary Power Supply	Voltage Current Limit	1835 V DC 4.2A
Auxiliary Power Supply Output		

Advices LIFE SCIENCES

# Cleaning/Maintenance



 In case of using pressure washers, don't point nozzle directly to electrical connections!

#### Reshipment

3



- · Sensors shall be clean and must not be contaminated with dangerous media! Note the advice for cleaning!
- · Use suitable transport packaging only to avoid damage of the equipment!

## **Advice to conformity**



- Applicable guidelines:
   Electromagnetic compatibility 2004/108/EC
- The accordance with applicable EC-guidelines is confirmed with CE-labeling of the device.
- · You have to guarantee the compliance of all guidelines applicable for the entire equipment.

# Transport/Storage



- · No outdoor storage
- · Dry and dust free
- · Not exposed to corrosive media
- · Protected against solar radiation
- · Avoiding mechanical shock and vibration
- Storage temperature -55...+90 °C
- · Relative humidity max. 95 %

# Standards and guidelines

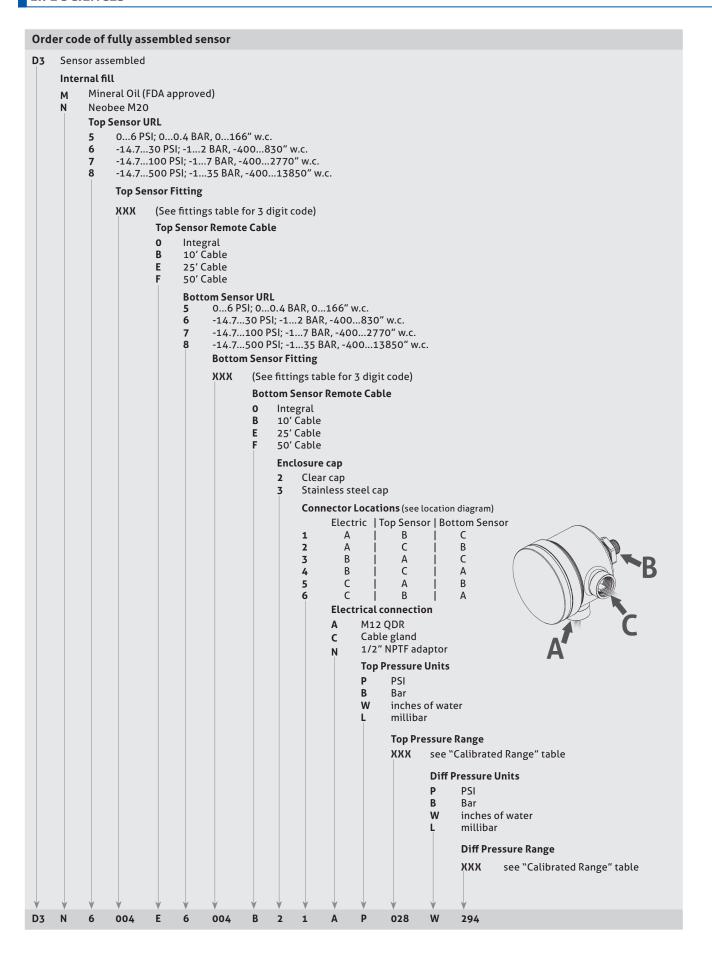



You have to comply with applicable regulations and directives.

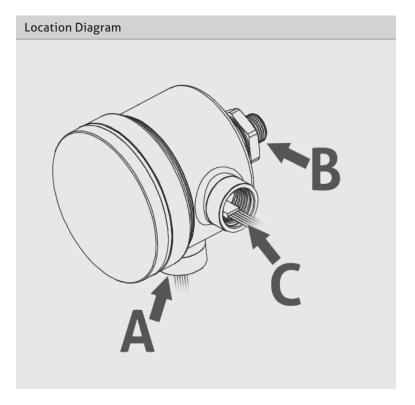
## Disposal



- This instrument is not subject to the WEEE directive 2002/96/EC and the respective national laws.
- Pass the instrument directly on to a specialised recycling company and do not use the municipal collecting points.







Calibrated Range					
range code range					
251	-11				
286	-12.5				
217	-13				
056	-14				
304	-17				
025	-14.70				
028	-14.715				
029	-14.730				
031	-14.760				
032	-14.7100				
314	-14.7200				
501	01.2				
428	01.5				
057	02				
235	03				
192	04				
060	06				
309	07				
061	010				
502	018				
065	020				
066	030				
224	035				
067	040				
068	050				
069	060				
206	070				
071	0100				
294	0140				
073	0150				
074	0160				
075	0200				
077	0300				
078	0350				
079	0400				
503	0415				
504	0480				
081	0500				
505	0830				
084	01000				
499	01200				
506	01385				
507	01600				
086	02000				
508	03300				
089	04000				
	custom range				
999	(must specify)				

#### Order code of sensor stem L3S (Sensor stem) URL 5 0...6 PSI; 0...0.4 BAR, 0...166" w.c. 6 -14.7...30 PSI; -1...2 BAR, -400...830" w.c. -14.7...100 PSI; -1...7 BAR, -400...2770" w.c. -14.7...500 PSI; -1...35 BAR, -400...13850" w.c. Fitting (See Fittings Table) XXX Capillary fill Mineral oil (FDA approved) Neobee M20 Remote cable 0 Integral В 10' Cable Ε 25' Cable 50' Cable L<sub>3</sub>S 5 004 N 0

#### Fittings Table 004 1-1/2" Tri-Clamp® 005 2" Tri-Clamp® 006 2½" Tri-Clamp® 007 3" Tri-Clamp® 123 **AIC CPM Flush Mount** Anderson Flush Mount Short (71060-A4, A6) 880 089 Anderson Flush Mount Long (71060-A3, A5, A9) Rosemount/Foxboro Sanitary Spud - Short 141 Rosemount/Foxboro Sanitary Spud - Long 142 154 Endress & Hauser Universal Adaptor - Short Endress & Hauser Universal Adaptor - Long 155 160 G1" CLEANadapt 181 DRD

Accessories				
Cord Sets		Flush Mount Gaskets		
Shielded Molded w/25' cable Shielded Molded w/50' cable Shielded Molded w/100' cable	42117H0025 42117H0050 42117H0100	Anderson - Silicon Gasket (USP Class VI)	44348A0003	
Weld-In Shells for Anderson Flush Mount (31	6L)	Other Accesories		
Anderson Long-Insulated Std. Vessel Anderson Short-Uninsulated Std. Vessel Anderson Long-Insulated Press. Vessel Anderson Short-Uninsulated Press. Vessel Anderson Long-Insulated H/D Press. Vessel Tank Shell Plugs (Supplied with nut and gas	71060A0003 71060A0004 71060A000 71060A0006 71060A0009 ket)	Stainless Steel Cap w/gaskets M12 Quick Disconnect Receptacle Cord Grip 1/2" NPTF adaptor Seal Kit (6) gaskets Field Wireable Connector-Straight Field Wireable Connector-90°	5632900001 SP56726A0004 SP5633100000 SP5633200000 5633000001 42119B0000 42119A0000	
Anderson Long Anderson Short	56511B0001 56511B0002	10' Remote Kit 25' Remote Kit 50' Remote Kit	SP73228A0010 SP73228A0025 SP73328A0050	
Flush Mount Calibration Adapters		Rosemount/Foxboro Clamp Connection	46600A0001	
Anderson Fitting Calibration Adapter	73198A0001			